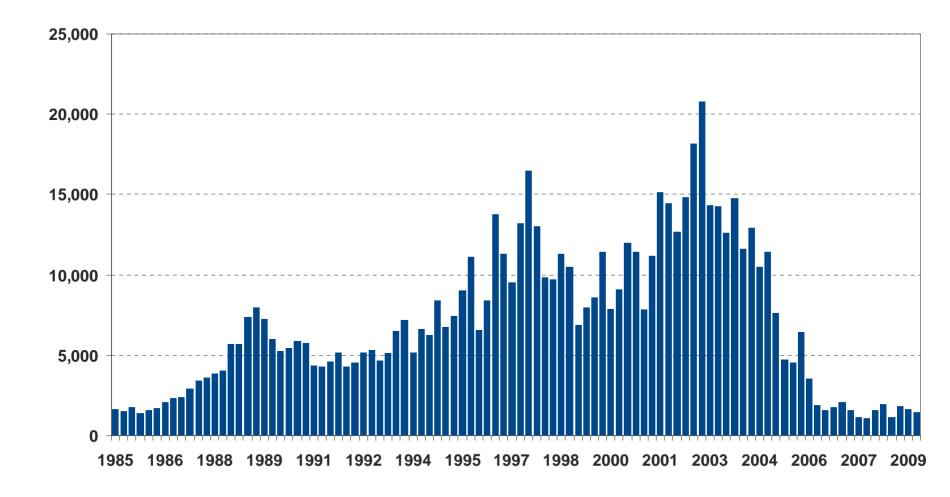
Current Litigation Trends that are Impacting Asbestos Plaintiffs, Defendants, & Insurers

Charles E. Bates, PhD Perrin Asbestos Litigation Conference San Francisco, CA September 14-16, 2009

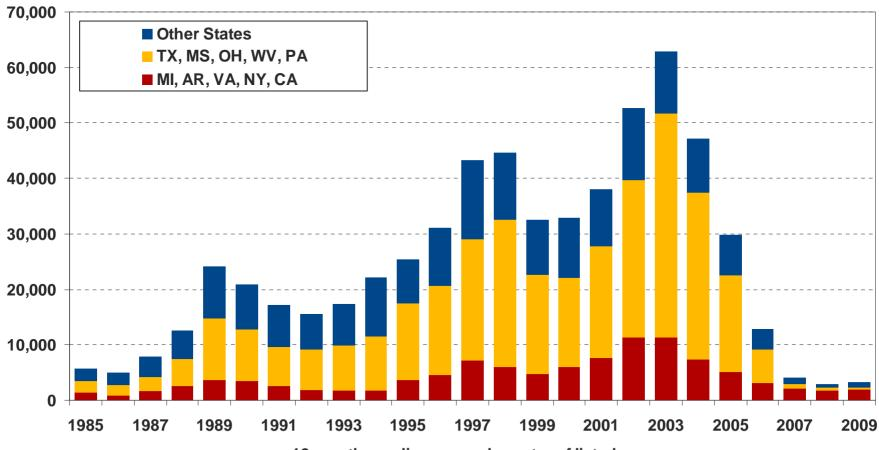
Update on U.S. asbestos tort filings

U.S. asbestos tort filings by quarter through June 2009



Source: Bates White

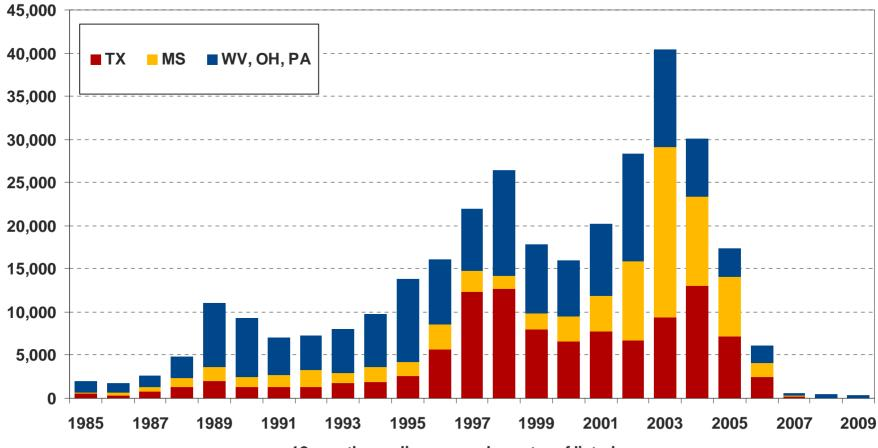
Annual U.S. nonmalignant tort filings



12 months ending second quarter of listed year

Source: Bates White

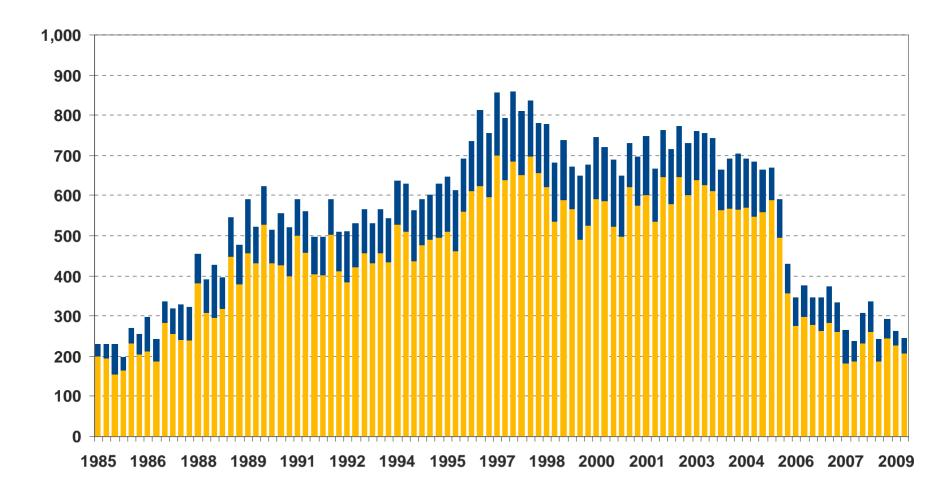
Nonmalignant tort filings in large recruitment states



12 months ending second quarter of listed year

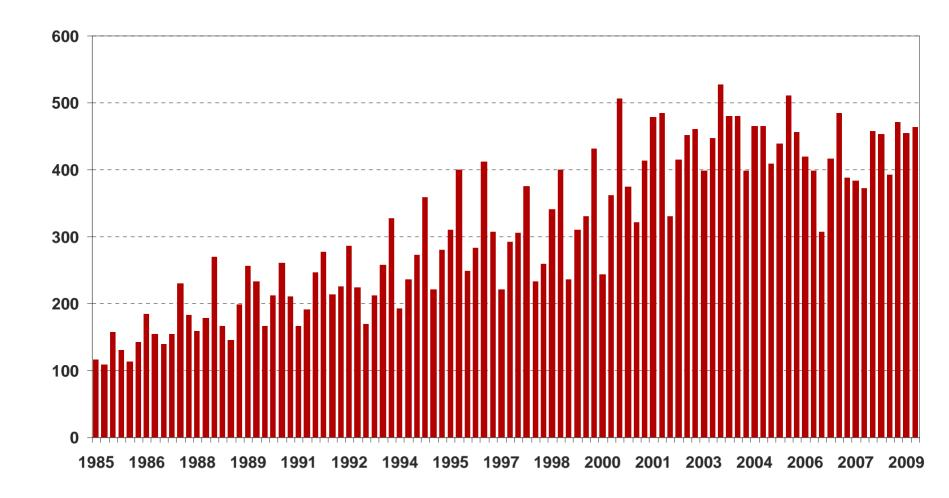
Source: Bates White

U.S. lung and other cancer tort filings by quarter through June 2009



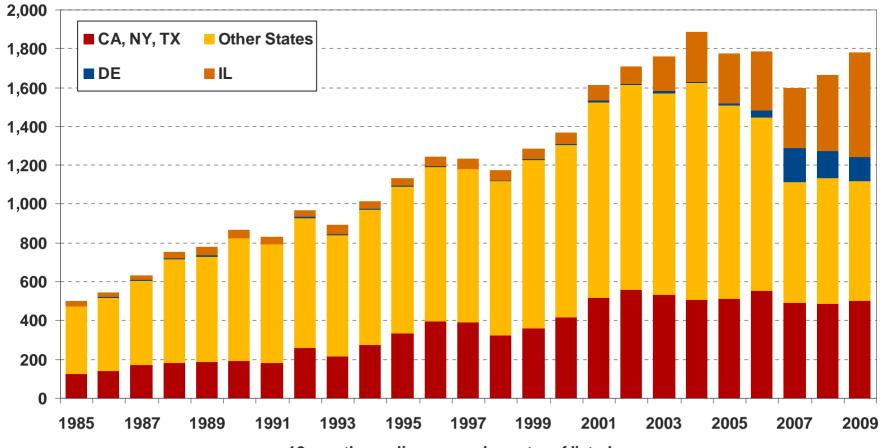
Source: Bates White

U.S. mesothelioma tort filings by quarter



Source: Bates White

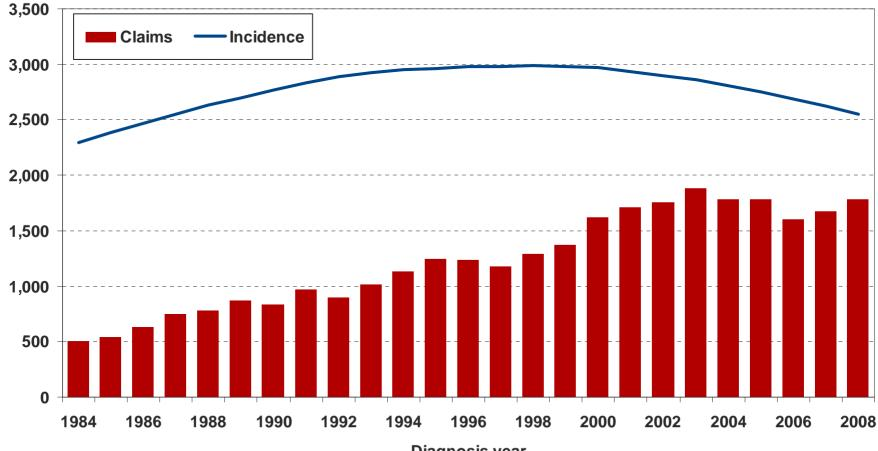
Annual U.S. mesothelioma tort filings



12 months ending second quarter of listed year

Source: Bates White

Comparison of mesothelioma claims to estimated disease incidence

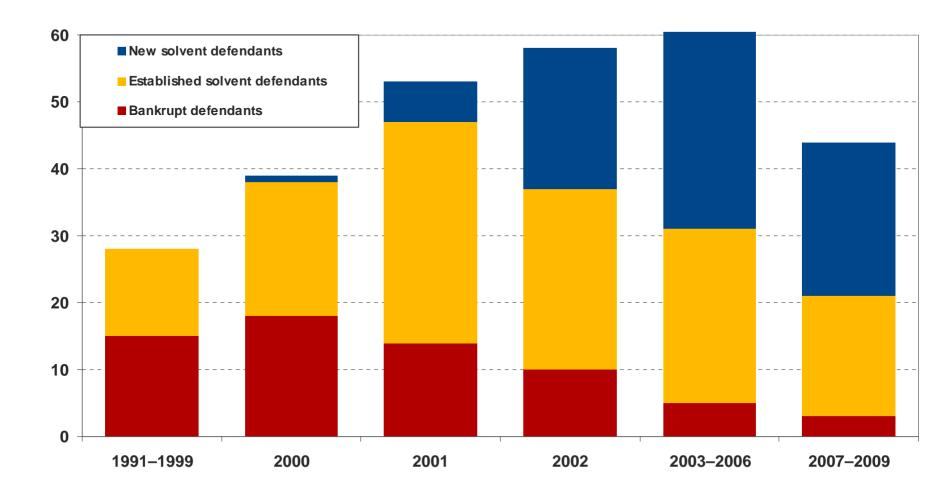


Diagnosis year

Source: Bates White

Update on naming patterns and implications for total plaintiffs' recovery amounts

Average number of defendants in a mesothelioma complaint in Alameda County by filing years



Source: Charles E. Bates, Charles H. Mullin, and A. Rachel Marquardt, "The Naming Game"

Examples of established bankrupt defendants and percentage of mesothelioma tort complaints in Alameda County in which they were named

Company	Percentage of complaints prior to the bankruptcy	
G-I Holdings	95%	
Turner Newall	95	
Keene Corporation	94	
Fibreboard	90	
Armstrong	89	
Owens Corning	88	
Babcock & Wilcox	78	
Flexitallic	74	
AP Green Industries	63	
Pittsburgh Corning	53	
US Gypsum	40	

Source: Charles E. Bates, Charles H. Mullin, and A. Rachel Marquardt, "The Naming Game"

Dismissal rate of resolved Alameda County complaints by type of defendant

	Bankrupt defendants	Solvent established defendants		Solvent new defendants
	Prebankruptcy wave	Prebankruptcy wave	Postbankruptcy wave	Postbankruptcy wave
Claims settled	77%	67%	29%	27%
Claims dismissed	23%	33%	71%	73%

Source: Charles E. Bates, Charles H. Mullin, and A. Rachel Marquardt, "The Naming Game"

Estimated trust recoveries for mesothelioma claimants

Trust category	Number of trusts	Face value	Cash value	Estimated recovery
Confirmed trusts	30	\$4,600,000	\$1,300,000	\$800,000
Upcoming trusts	11	\$2,700,000	\$800,000	\$400,000
Total	41	\$7,200,000	\$2,000,000	\$1,200,000

Source: Charles E. Bates, Charles H. Mullin, and A. Rachel Marquardt, "The Naming Game"

Current Litigation Trends that are Impacting Asbestos Plaintiffs, Defendants & Insurers

Charles E. Bates, PhD Perrin Asbestos Litigation Conference San Francisco, CA September 14-16, 2009